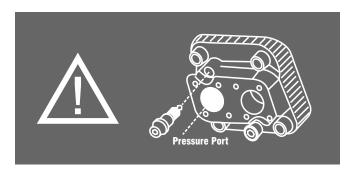
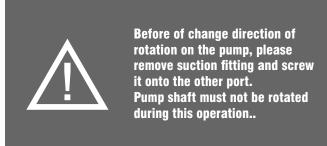
Changing the Direction of Rotation





!! CHECK THE ROTATION FROM THE POWER TAKE OFF

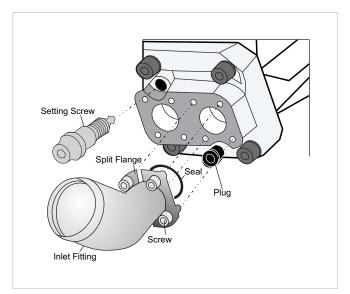
!! THE ROTATION DIRECTION OF THE PUMP

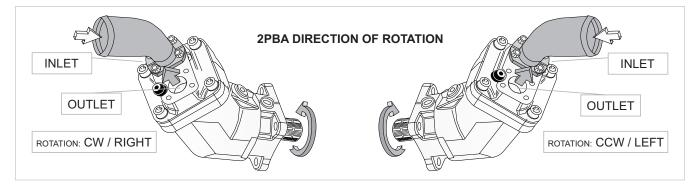
Left Right

Default delivered. Change rotation.

HOW TO CHANGE ROTATION OF THE 2PBA PUMP;

- Remove the inlet fitting with split flange,
- Remove the setting screw,
- Remove the plug,
- Put the setting screw where the plug was,
- Put the plug where the setting screw was,
- Put seal on the inlet fitting, then the inlet fitting on the side where the plug is, and fix with the split flange, Tighten with the screws.





NOTE I

The Inlet Fitting is pre-assembled on delivery and must be tightened to the torque specified for the thread size before installation.

NOTE II

To change the direction of rotation of the 2PBA Bent Axis Pump, you must change the pressure connection from to right port to the left port.

NOTE III

If the pump drive shaft moves while making the change, the 2PBA Bent Axis Pump may be damaged.

After unscrewing the pressure connection, do not turn the drive shaft of the pump!

FLUID



Please check the following recommendations: Mineral oil

Viscosity
Min. viscosity
Viscosity for correct operation
Recommended filtration

5 cSt 10 to 400 cSt 10μ absolute class 9 NAS 1638

20 to 40 cSt

class 9 NAS 163 class 6 SAE class 18/15 ISO

Max temp.

100° C